# ACATIS GANÉ VALUE EVENT FONDS UI

AS OF: AUGUST 31, 2010



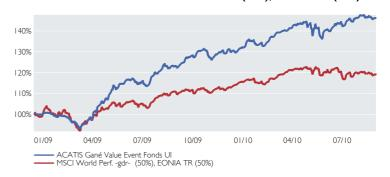
#### **MARKET COMMENTARY**

The international equity markets trended weaker in August. While at first many company results convinced, weaker economic outlooks weighed on the markets in the further course of the month. In this environment the fund posted a loss of -0.2%. However, it again did better than its benchmark index which, although benefiting over-proportionally from a firm dollar, lost -0.6%. The fund has posted a performance year-to-date of +10.9%. The benchmark index has gained +3.1%. No positions were sold in August. A new addition was the Belgian-Brazilian brewery group InBev. We are impressed by the level and stability of its growing cash flows and the rapid debt reduction after the acquisition of Anheuser-Busch. Other additions were a newly issued bond of pharmaceutical wholesaler Phoenix and two depressed hybrid issues of Eurohypo LLC. Our comfortable cash position enables us to seize on opportunities of this kind.

#### **INVESTMENT OBJECTIVE AND - PHILOSOPHY**

In the selection of the fund's positions the philosophy of value investing is combined with an "event-driven value" approach. The aim is to reduce fundamental risks in the selection of the fund's positions by focusing on companies with strong business quality. By business quality the management means business models that stand out for their sustainability, the ability to defend an existing competitive advantage and the capacity to generate high free cash flows. The portfolio is diversified through various types of event and different holding periods. Interest paper and bonds can be added to the portfolio.

## PERFORMANCE VS. INDEX MSCI WORLD (50%), EONIA TR (50%)



#### PERFORMANCE AS OF END OF MONTH\*

	Jan	Feb	Mar	Apr	May	Jun	Jul	Aug	Sep	Oct	Nov	Dec	Year	Index
2010	1.2	3.1	2.9	0.9	-1.6	2.0	2.2	-0.2					10.9	3.1
2009	-0.6	-3.5	2.3	11.2	5.8	-0.5	4.6	2.2	4.3	-0.9	1.4	2.1	31.5	14.6
2008												-0.1 **	-0.1 **	-0.2 **
4	inform:	ation in n	orcont											

	Performance since inception *
	45.8%
Volatility on monthly basis	* Source: Bloomberg, ACATIS Research

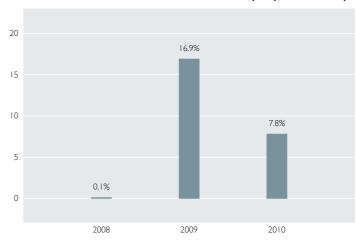
## **PRODUCT FACTS**

WKN	A0X754				
ISIN	DE000A0X7541				
Distribution	Dividends reinvested				
Investment category	Balanced Fund Global Flexible				
Benchmark	50% MSCI World Perfgdr- EUR, 50% EONIA TR				
Currency	EUR				
Total net asstes	49.1 Mill, EUR				
Net asset value	145.77 EUR August 31, 2010				
Manager	UI-Team, Advisor: Acatis				
Investment company	Universal Investment				
Domicile	Germany				
Custodian	Hauck & Aufhäuser Privatbankiers KGaA, Frankfurt				
Date of inception	Dec. 15, 2008				
Fiscal year end	Sep. 30				
Front end fee	5%				
Administrative fee	1.45% p.a.				
TER (as of Sep. 30, 2009)	1.52%				
Advisor fee	0.3% p.a.				
Minimum investment	500 EUR				
Savings plan	from 50 EUR				
Permission for public distribution	D, A				

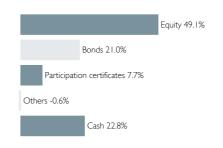
## **TOP 10-POSITIONS**

7.650% Depfa GS 2011	6.2%
Grenkeleasing	5.8%
Münchener Rück	4.3%
9,625% Phoenix 2014	3.9%
8.000% IVG Immobilien 2013	3.4%
Banque Cantonale Vaud.	3.1%
2,750% Immofinanz Wandelanleihe 2014	2.9%
Nestlé	2.8%
Nemetschek	2.8%
Berkshire Hathaway A	2.5%

## **OUTPERFORMANCE VS. INDEX MSCI WORLD (50%), EONIA TR (50%)**



# **ASSET ALLOCATION - CLASSES**



SAUREN

# Sauren Research Gold medal

Past performance does not guarantee future results. ACATS Investment GmbH is regulated by the German Federal Financial Supervisory Authority, BAFIN, Lurgiallee 12, 60439 Frankfurt. The opinions are those of the fund managers at the time of publication and may not agree with an opinion at a later time. The opinions promote understanding of the investment process and are not intended as a recommendation to invest. Holdings and allocations may change, A guarantee cannot be provided that the market forecasts will be achieved. The information is for use only by the person for which it is intended and may not be reproduced or distributed to other persons. The information is based on carefully selected sources which ACATIS deems to be reliable, but ACATIS makes no guarantee as to its correctness, completeness or accuracy. The information does not represent an offer nor an invitation to subscription for shariness and is intended solely for informationational purposes. Products and services may vary by country. The funds on the printing that the provided in the provided intended to the provided that the market forecasts will be achieved. The completeness of the fund of the provided that the market forecasts will be achieved. The information does not represent an offer nor an invitation to subscription for sharing the provided that the market forecasts will be achieved. The information does not all allocations may change, a guarantee store that the market forecasts will be achieved. The information does not allocate and allocations may change, a guarantee store that the market forecasts will be achieved. The information does not allocate and allocations may change, a guarantee store that the market forecasts will be achieved. The information does not allocate and allocations may change, a guarantee store that the market forecasts will be achieved. The information of the fund and allocations may change, a guarantee store that the market forecasts will be achieved. The information and allocations may change, a guarantee st